# Lecture 2: different memory and variable types

Prof. Mike Giles

mike.giles@maths.ox.ac.uk

Oxford University Mathematical Institute

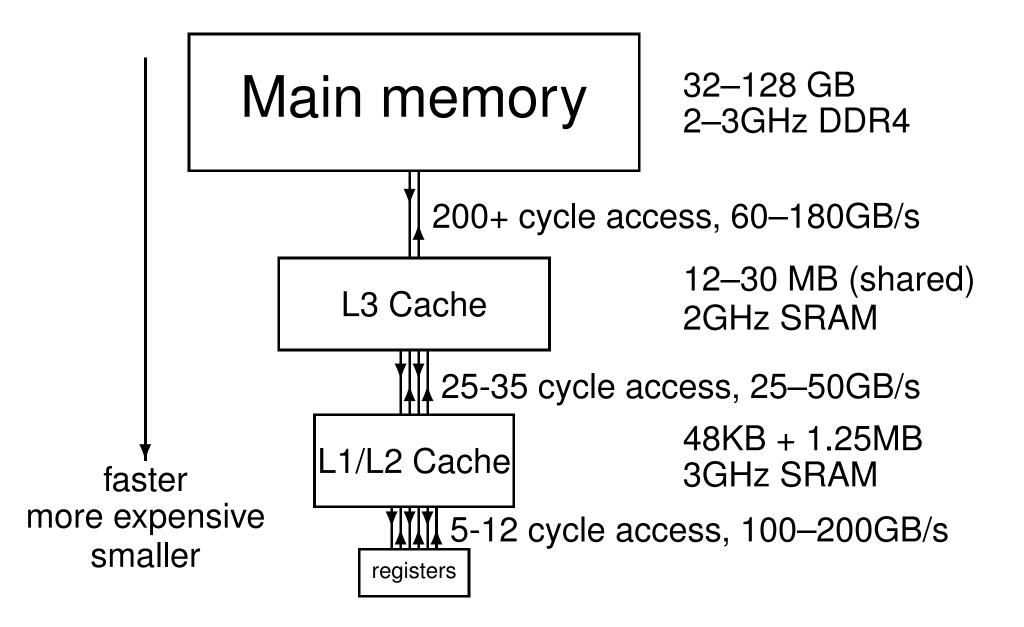
Lecture 2 – p. 1/36

# Memory

Key challenge in modern computer architecture

- no point in blindingly fast computation if data can't be moved in and out fast enough
- need lots of memory for big applications
- very fast memory is also very expensive
- end up being pushed towards a hierarchical design

# **CPU Memory Hierarchy**



# **Memory Hierarchy**

Execution speed relies on exploiting data *locality* 

- temporal locality: a data item just accessed is likely to be used again in the near future, so keep it in the cache
- spatial locality: neighbouring data is also likely to be used soon, so load them into the cache at the same time using a 'wide' bus (like a multi-lane motorway)

This wide bus is only way to get high bandwidth to slow main memory

#### Caches

The cache line is the basic unit of data transfer; typical size is 64 bytes  $\equiv 8 \times 8$ -byte items.

With a single cache, when the CPU loads data into a register:

- it looks for line in cache
- if there (hit), it gets data
- if not (miss), it gets entire line from main memory, displacing an existing line in cache (usually least recently used)

When the CPU stores data from a register:

same procedure

# **Importance of Locality**

Typical workstation: 20 Gflops per core 40 GB/s L3 ↔ L2 cache bandwidth 64 bytes/line

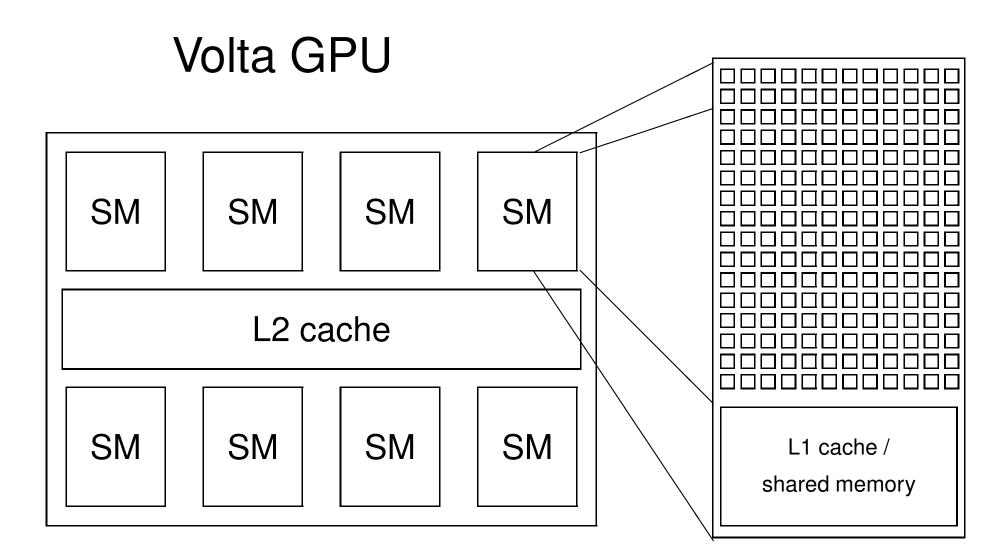
 $40GB/s \equiv 600M \text{ line/s} \equiv 5G \text{ double/s}$ 

At worst, each flop requires 2 inputs and has 1 output, forcing loading of 3 lines  $\implies$  200 Mflops

If all 8 variables/line are used, then this increases to 1.6 Gflops.

To get up to 20Gflops needs temporal locality, re-using data already in the L2 cache.

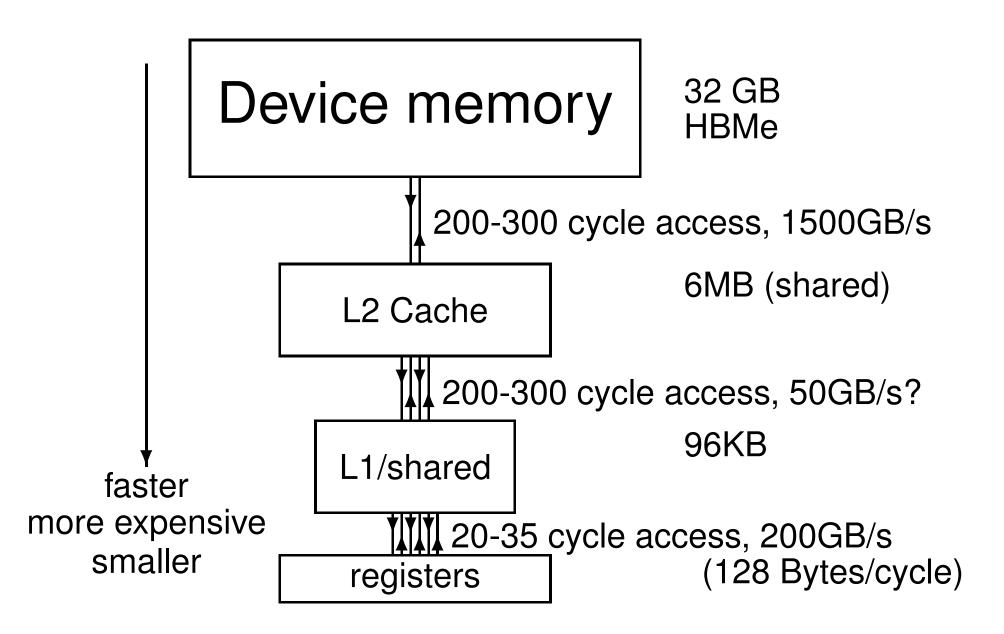
## **GPU Architecture**



### Volta

- usually 32 bytes cache line (8 floats or 4 doubles)
- V100: 4096-bit memory path from HBM2e device memory to L2 cache  $\implies$  up to 900 GB/s bandwidth
- unified 6MB L2 cache for all SM's
- each SM has 96kB of shared memory / L1 cache
- no global cache coherency as in CPUs, so should (almost) never have different blocks updating the same global array elements

# **GPU Memory Hierarchy**



# **Importance of Locality**

20Tflops GPU 1280 GB/s memory  $\longleftrightarrow$  L2 cache bandwidth 32 bytes/line

1280 GB/s  $\equiv$  40G line/s  $\equiv$  160G double/s

At worst, each flop requires 2 inputs and has 1 output, forcing loading of 3 lines  $\implies$  13 Gflops

If all 4 doubles/line are used, increases to 50 Gflops

To get up to 8 TFlops needs about 50 flops per double transferred to/from device memory

Even with careful implementation, many algorithms are bandwidth-limited not compute-bound

## **Practical 1 kernel**

```
__global__ void my_first_kernel(float *x)
{
  int tid = threadIdx.x + blockDim.x*blockIdx.x;
  x[tid] = threadIdx.x;
}
```

- 32 threads in a warp will address neighbouring elements of array x
- if the data is correctly "aligned" so that x[0] is at the beginning of a cache line, then x[0] - x[31] will be in same cache line - a "coalesced" transfer
- hence we get perfect spatial locality

### A bad kernel

```
__global__ void bad_kernel(float *x)
{
  int tid = threadIdx.x + blockDim.x*blockIdx.x;
  x[1000*tid] = threadIdx.x;
}
```

- In this case, different threads within a warp access widely spaced elements of array x – a "strided" array access
- each access involves a different cache line, so performance will be much worse

### **Global arrays**

So far, concentrated on global / device arrays:

- held in the large device memory
- allocated by host code
- pointers held by host code and passed into kernels
- continue to exist until freed by host code
- since blocks execute in an arbitrary order, if one block modifies an array element, no other block should read or write that same element

### **Global variables**

Global variables can also be created by declarations with global scope within kernel code file

```
__device__ int reduction_lock=0;
__global__ void kernel_1(...) {
    ...
}
__global__ void kernel_2(...) {
    ...
}
```

### **Global variables**

- the \_\_device\_\_ prefix tells nvcc this is a global variable in the GPU, not the CPU.
- the variable can be read and modified by any kernel
- its lifetime is the lifetime of the whole application
- can also declare arrays of fixed size
- can read/write by host code using special routines cudaMemcpyToSymbol, cudaMemcpyFromSymbol or with standard cudaMemcpy in combination with cudaGetSymbolAddress
- in my own CUDA programming, I rarely use this capability but it is occasionally very useful

### **Constant variables**

Very similar to global variables, except that they can't be modified by kernels:

- defined with global scope within the kernel file using the prefix \_\_\_\_\_constant\_\_\_\_
- initialised by the host code using cudaMemcpyToSymbol, cudaMemcpyFromSymbol
   or cudaMemcpy in combination with cudaGetSymbolAddress
- I use it all the time in my applications; practical 2 has an example

### **Constant variables**

Only 64KB of constant memory, but big benefit is that each SM has a 8KB cache

- when all threads read the same constant, almost as fast as a register
- doesn't tie up a register, so very helpful in minimising the total number of registers required



A constant variable has its value set at run-time

But code also often has plain constants whose value is known at compile-time:

#define PI 3.1415926f

a = b / (2.0f \* PI);

Leave these as they are – they seem to be embedded into the executable code so they don't use up any registers

Don't forget the  $\pm$  at the end if you want single precision; in C/C++

```
single \times double = double
```

# Registers

Within each kernel, by default, individual variables are assigned to registers:

```
____global___ void lap(int I, int J,
                    float *u1, float *u2) {
  int i = threadIdx.x + blockIdx.x*blockDim.x;
  int j = threadIdx.y + blockIdx.y*blockDim.y;
  int id = i + j * I;
  if (i==0 || i==I-1 || j==0 || j==J-1) {
    u2[id] = u1[id]; // Dirichlet b.c.'s
  }
  else {
    u2[id] = 0.25f * (u1[id-1] + u1[id+1])
                     + u1[id-I] + u1[id+I] );
```

## Registers

- 64K 32-bit registers per SM
- up to 255 registers per thread
- up to 2048 threads per SM (at most 1024 per thread block)
- max registers per thread  $\implies$  256 threads
- $\blacksquare$  max threads  $\Longrightarrow$  32 registers per thread
- $8 \times$  difference between "fat" and "thin" threads



What happens if your application needs more registers?

They "spill" over into L1 cache, and from there to device memory – precise mechanism unclear, but

either certain variables become device arrays with one element per thread

or the contents of some registers get "saved" to device memory so they can used for other purposes, then the data gets "restored" later

Either way, the application suffers from the latency and bandwidth implications of using device memory

#### Local arrays

What happens if your application uses a little array?

```
___global___ void lap(float *u) {
```

```
float ut[3];
```

int tid = threadIdx.x + blockIdx.x\*blockDim.x;

for (int k=0; k<3; k++)
 ut[k] = u[tid+k\*gridDim.x\*blockDim.x];</pre>

```
for (int k=0; k<3; k++)
    u[tid+k*gridDim.x*blockDim.x] =
        A[3*k]*ut[0]+A[3*k+1]*ut[1]+A[3*k+2]*ut[2];
}</pre>
```

### Local arrays

In simple cases like this (quite common) compiler converts to scalar registers:

\_\_global\_\_\_void lap(float \*u) {
int tid = threadIdx.x + blockIdx.x\*blockDim.x;
float ut0 = u[tid+0\*gridDim.x\*blockDim.x];
float ut1 = u[tid+1\*gridDim.x\*blockDim.x];
float ut2 = u[tid+2\*gridDim.x\*blockDim.x];

### Local arrays

In more complicated cases, array is put into device memory

- this is because registers are not dynamically addressable – compiler has to specify exactly which registers are used for each instruction
- still referred to in the documentation as a "local array" because each thread has its own private copy
- held in L1 cache by default, may never be transferred to device memory
- 96kB of L1 cache equates to 24k 32-bit variables, which is 24 per thread when using 1024 threads
- beyond this, it will have to spill to device memory

# **Shared memory**

In a kernel, the prefix \_\_\_\_shared\_\_\_ as in

\_\_shared\_\_ int x\_dim; \_\_shared\_\_ float x[128];

declares data to be shared between all of the threads in the thread block – any thread can set its value, or read it.

There can be several benefits:

- essential for operations requiring communication between threads (e.g. summation in lecture 4)
- useful for data re-use
- alternative to local arrays in device memory

# **Shared memory**

If a thread block has more than one warp, it's not pre-determined when each warp will execute its instructions – warp 1 could be many instructions ahead of warp 2, or well behind.

Consequently, almost always need thread synchronisation to ensure correct use of shared memory.

Instruction

```
____syncthreads();
```

inserts a "barrier"; no thread/warp is allowed to proceed beyond this point until the rest have reached it (like a roll call on a school outing)

## **Shared memory**

So far, have discussed statically-allocated shared memory – the size is known at compile-time

Can also create dynamic shared-memory arrays but this is more complex

Total size is specified by an optional third argument when launching the kernel: kernel<<<blocks,threads,shared\_bytes>>>(...)

Using this within the kernel function is complicated/tedious; see Section 7.2.3 in CUDA C++ Programming Guide

# **Read-only arrays**

With "constant" variables, each thread reads the same value.

In other cases, we have arrays where the data doesn't change, but different threads read different items.

In this case, can get improved performance by telling the compiler by declaring global array with

const \_\_restrict\_\_

qualifiers so that the compiler knows that it is read-only

## **Vector variables / 16-bit floats**

Section 7.3 of CUDA C++ Programming Guide: CUDA defines small vectors

- double2, double3, double4: 2, 3, or 4 doubles
- float2, float3, float4: 2, 3, or 4 floats
- similar for ints, uints, etc.

Individual components are labelled .x, .y, .z, .w

Also, CUDA defines two kinds of 16-bit floats

- half, half2: IEEE fp16 variables (very limited range: 6×10<sup>-5</sup> - 6×10<sup>4</sup>)
- bfloat16, bfloat162: bfloat16 variables (same range as float but much lower precision)

## **Built-in variables**

Section 7.4 of CUDA C++ Programming Guide:

- gridDim: type dim3 (like uint3 but all three
  components .x, .y, .z initialised to 1 by default)
- blockIdx: type uint3
- blockDim: type dim3
- threadIdx: type uint3
- warpSize: type int (always 32 so far, but might change in future?)

# **Non-blocking loads/stores**

What happens with the following code?

}

```
__global__ void lap(float *u1, float *u2) {
   float a;
```

```
a = u1[threadIdx.x + blockIdx.x*blockDim.x]
...
c = b*a;
u2[threadIdx.x + blockIdx.x*blockDim.x] = c;
...
```

Load doesn't block until needed; store also doesn't block

# Active blocks per SM

Each block require certain resources:

- threads
- registers (registers per thread  $\times$  number of threads)
- shared memory (static + dynamic)

Together these determine how many blocks can be run simultaneously on each SM – up to a maximum of 32 blocks

# Active blocks per SM

My general advice:

- number of active threads depends on number of registers each needs
- good to have at least 4 active blocks per SM, each with at least 128 threads
- smaller number of blocks when each needs lots of shared memory
- Iarger number of blocks when they don't need any shared memory

# Active blocks per SM

On Volta:

- maybe 4 big blocks (512 threads) if each needs a lot of shared memory
- maybe 12 small blocks (128 threads) if no shared memory needed
- or 4 small blocks (128 threads) if each thread needs lots of registers

Very important to experiment with different block sizes to find what gives the best performance.

# **Summary**

- dynamic device arrays
- static device variables / arrays
- constant variables / arrays
- registers
- spilled registers
- local arrays
- shared variables / arrays



CUDA C++ Programming Guide:

- Sections 7.1-7.4 essential
- Sections 3.2.2, 3.2.4

Other reading:

Wikipedia article on caches: en.wikipedia.org/wiki/CPU\_cache